LED RECESSED FIXTURE

20watt, 6" Recessed Mount Low LED Downlight 120/277VAC_{in}



FEATURES & BENEFITS

This elegant LED recessed fixture delivers both high lumen and crisp lighting that can brighten up any environment. Easy mounting accommodates both new construction and retro-fit installations.

- ENERGY EFFICIENT This high lumen, low wattage product offers exceptional energy efficient value.
- MAINTENANCE FREE Eliminates costly bulb and/or ballast replacements, lens cleaning/replacements due to UV yellowing and is corrosion resistant. Reduces unnecessary landfill & disposal.
- ARCHITECTURALLY PLEASING DESIGN This fashionable fixture looks outstanding in either the ON or OFF state.
- PLEASING LAMP COLOR High CRI value (>80) delivering pure (visible) light spectrum lighting originating from the highest quality COB array's producing the most vibrant of colors.
- LIGHT DISTRIBUTION Directional down light distribution.
- **INSTANT ON/OFF** Designed for instant ON/OFF use.
- ENVIRONMENTALLY FRIENDLY No Hazardous Mercury Content.
- LISTINGS & COMPLIANCE UL1598 listed Canada & US (ETL label), wet location under cover ceiling, IP65 rated, RoHS compliant.
- THERMAL MANAGEMENT Patented (No.'s: 7,810,960 & 8,360,614) HEAT FORWARD/LIGHT FORWARD proprietary technology using its thermal radiating trim ring which also provides mounting and style.
- EXTRA LONG LIFE 100,000 operating hours (@ 10 hrs/day is > 27 years)
- WARRANTY 5 year limited warranty, both LED and driver. Full warranty details available at www.silescent.com
- EASY MOUNTING/INSTALLATION New Construction/Retrofit: easily mounts into any 6-8inch hole opening using adapter plate (kit P/N: IR01).. Install in RM, IC, ICAT & Fire Rated applications.
- MADE IN USA Both driver and fixture are designed, engineered and mfr'd by Silescent Lighting in Ft. Lauderdale FL (ARRA & NAFTA compliant).

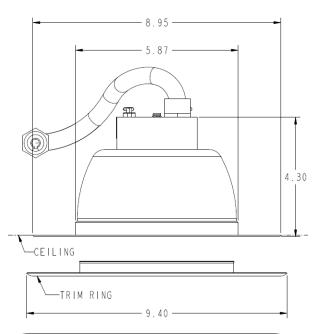
SPECIFICATIONS

TRIM RING STYLE – 6 inch can (9.4 inch trim). TRIM FINISH - Standard Powder Coat White Finish. INPUT VOLTAGE – 120/277VAC_{in} (Silescent HN3 driver) LAMP TEMPERATURES (CCT) - 2700 Kelvin (CRI>80) WATTAGE - 20 watts.

FIXTURE WEIGHT - 1.2lbs

Standard options available upon request (Finish & CCT). Pricing & lead-times may be affected. Contact Manufacturer.





ELECTRICAL DATA

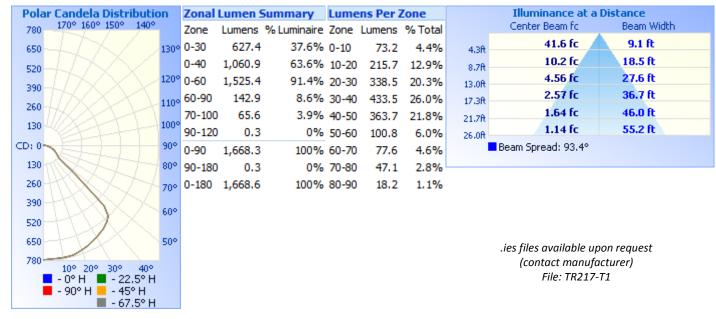
- Operating Temp:
 - -40°C to +40°C <35°C
- Ambient Temp: Nominal Voltage:
 - 120/277 VAC_{in}
- Operating Voltage: 103 – 285VAC, 50 / 60 Hz

PERFORMANCE SUMMARY

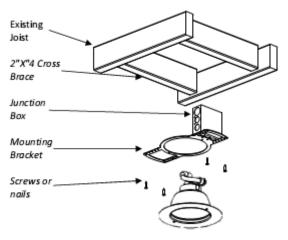
- Lumens:
- 1,600 lumens (delivered) 20 watts
- Wattage: • Efficacy:
- 80 lumens/watt • CCT:
- IP Rating:
- 2700 Kelvin (>80CRI)
- IP65 rated



UPC: 692193787631: 120/277VACin, 2700k, 20.8 Watts, 1,668.6 Delivered Lumens, 80.2 Lm/W (measured) Mfr Item Code: C06AC01HN327RP120w

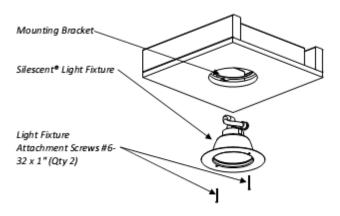


New-Construction Mounting



Typical installation view reflecting New Construction mounting.

Remodel Mounting



Typical Installation Views using universal mounting bracket for easy installation of either new construction or retrofit.

UPC:	692193787631	Туре
Project:		
Comments:		Date
Prepared by:		

Silescent Lighting Corp. • 1417 S.W. 1st Ave. • Ft. Lauderdale, FL 33315 • P: 877.766.8448 • F: 954.206.0071 • <u>www.silescent.com</u> • <u>info@silescent.com</u> March 15, 2016 C01-04a